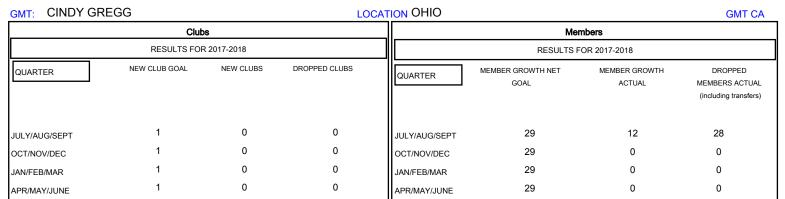
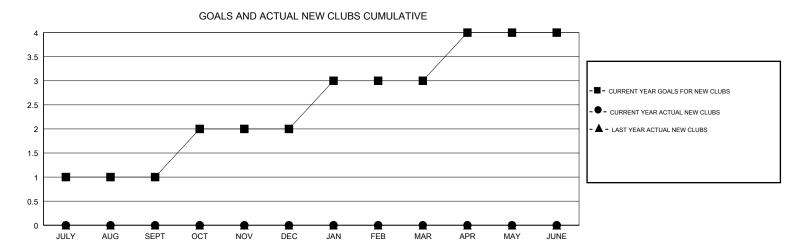


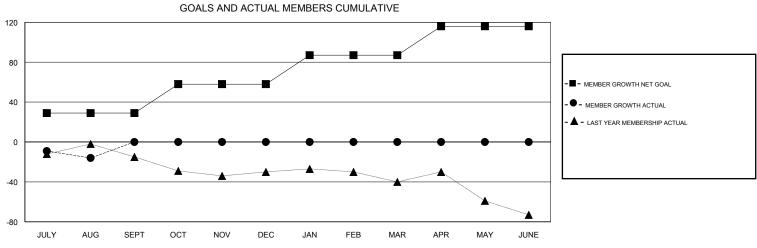
MONTHLY MEMBERSHIP PROGRESS REPORT

District 13 OH5

Results as of: 08/31/2017







| DROPPED CLUBS: 0 DROPPED MEMBERS | | 6 CLUBS OF 56 ADDED 1 OR MORE NEW MEMBERS | GENDER DISTRIBUTION MALE 1,218 (75.23%) FEMALE 401 (24.77%) Women Percentage Fiscal Year Goal: 27% | |
|-----------------------------------|---------|--------------------------------------------|-------------------------------------------------------------------------------------------------------|-----|
| DECEASED | 6 | CLICK HERE FOR CUMULATIVE MEMBERSHIP DATA | TOTAL FAMILY UNIT MEMBERS | 195 |
| CLUB CANCELLED OTHER | 0 22 | | FAMILY MEMBERS PAYING HALF DUES | 98 |
| TOTAL | 28 | | | |